
UW LABORATORY SAFETY PROGRAM

LABORATORY SELFINSPECTIONS

Alex Hagen
Lab Safety Specialist





TODAY'S DISCUSSION

- > Reasons for self-inspections
- > How to conduct self-inspections
- > New self-inspection tool from EH&S

> Ways to customize the self-inspection process



REASONS FOR SELF-INSPECTIONS

ENVIRONMENTAL HEALTH & SAFETY

REGULATIONS & POLICY

- OSHA regulations and Washington Administrative Code (WAC 296-800)
- Requirement stated in the Lab Safety Manual (UW policy document); part of the Chemical Hygiene Plan





LABORATORY SAFETY MANUAL

OUTCOMES

- Different insights from EH&S inspections
- Routine review of safety practices and trainings
- Verification that lab policies and practices are being maintained and followed
- Confirmation that changes made have been sustained and are working well
- Incorporation of new personnel, equipment, activities, and hazards



HOW TO CONDUCT SELF-INSPECTIONS

ENVIRONMENTAL HEALTH & SAFETY

TIMING

- Minimum requirement is to conduct inspections annually
 - Increase if you have frequent turnover, visiting researchers, student projects, multiple or new hazards present
- Conduct at least several months before or after your EH&S lab safety survey
- Complete all components of the inspection in a timely manner (max. 3 days)




DOCUMENTATION PRACTICES

- Retain records of self-inspections
- Electronic or paper format is acceptable
- Record items checked and findings
- Record dates of self-inspection
- Record corrective actions for each finding and dates of completion



TOPICS TO INCLUDE: CHEMICAL HYGIENE PLAN

- Lab safety manual is current and accessible to all lab members
- Trainings are current and documented
- SOPs are complete and accessible
- PPE and hazard assessments are completed and have been reviewed
- Authorizations for hazardous materials and practices are in place



TOPICS TO INCLUDE: PPE

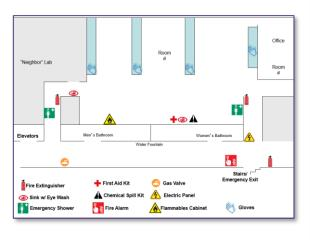
- PPE practices have been assessed for all activities
- Documentation that all lab members have been trained
- PPE practices are followed by all
- Adequate PPE is provided and maintained




TOPICS TO INCLUDE: GENERAL SAFETY

- Lab policies are established and documented
- Documentation that lab members have been trained
- Lab policies are followed by all
- Emergency procedures and floor plans are posted
- Food and drink are not consumed in the lab







University of Washington Division of Pulmonary and Critical Care Medicine

TOPICS TO INCLUDE: CHEMICAL MANAGEMENT

- Chemical inventories are accurately listed in MyChem
- Caution signs are generated from current inventory and posted at all entrances
- All chemical containers are in good condition and stored appropriately
- Old and unused chemicals have been removed from the lab

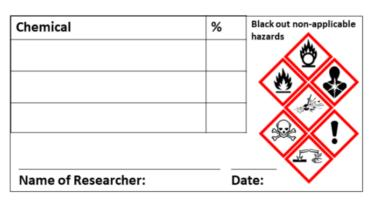



TOPICS TO INCLUDE: HAZARDOUS MATERIALS

- First aid and spill kits are provided in all locations needed
- All hazards are appropriately labeled and stored chemical, biological, radiological, physical
- Hazardous waste is appropriately labeled and contained
- Hazards are included on Caution Signs



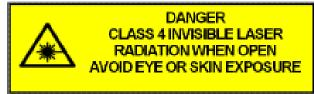













TOPICS TO INCLUDE: EQUIPMENT

- Lab equipment is in good condition
- Ventilation equipment is maintained and used properly (ie. fume hood practices)
- Equipment with physical hazards are properly guarded and secured
- Electrical safety practices are followed
- Emergency equipment (eyewashes, showers, fire extinguishers) is easily accessible



SHOWER

TOPICS TO INCLUDE: HOUSEKEEPING

- Work spaces are clean and uncluttered
- Storage spaces (eg. freezers, cold rooms) are well organized
- Waste streams are appropriately managed
- No legacy items
- Aisles and exits are clear



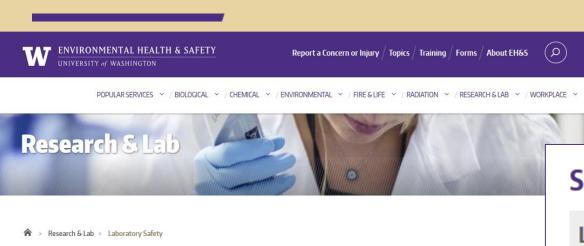
CHEMICAL COMP	OSITION AND A	ASSOCIATE	HAZARD(S)	%
☐ Corrosive ☐ Non-Hazardous	☐ Reactive ☐ Toxic ☐ Oxidizer	Other (explain)	
WASTE GENERAT				



NEW SELF-INSPECTION TOOL FROM EH&S

ENVIRONMENTAL HEALTH & SAFETY

LAB SAFETY DASHBOARD



Laboratory Safety



The Laboratory Safety program oversees safety and compliance in all UW research and teaching laboratory spaces to reduce the risk of injury and exposure, decrease the risk of property loss, lessen the likelihood of lost research, and minimize environmental damage.

CONTACT

Lab Safety Team

(206) 685-3993 labcheck@uw.edu

REFERENCE FILES

Safety Training for Labora Personnel (Lab Safety Tra Matrix) 103.05KB (.pdf)

UW Hazardous Waste Labels 86.05KB (.pdf)

Laboratory Personal Protective Equipment (PPE) Hazard

Survey-related Tools and Resources

Laboratory Survey Checklist

Laboratory Survey Checklist Ex

Laboratory Safety Dashboard

Laboratory Safety Performance Rating System

Laboratory Safety Award

UNIVERSITY of WASHINGTON

Research & Lab

Animal Use Medical

Caution Sign for Hazards

Screening (AUMS)

Compressed Gas /

Emergency Washing

Laboratory Safety

Pressure Vessels

- Lab Safety Dashboard

Research Occupational

Equipment

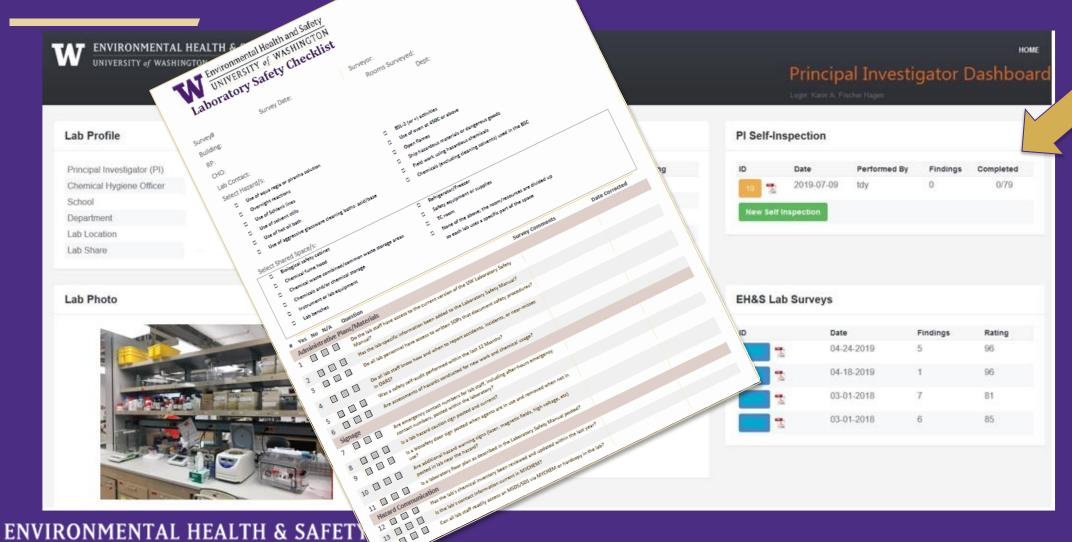
Cryogenic Fluids

Diving Safety Program

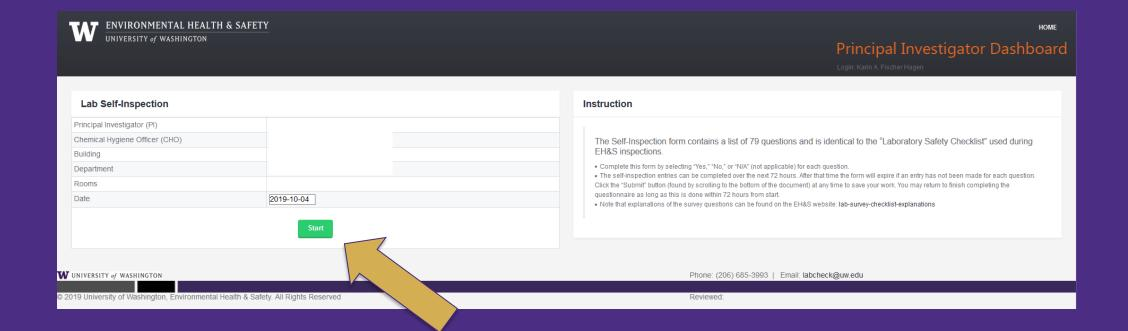
Boating Safety

ENHANCED LABS

ASHBOARD



SELF-INSPECTION TOOL





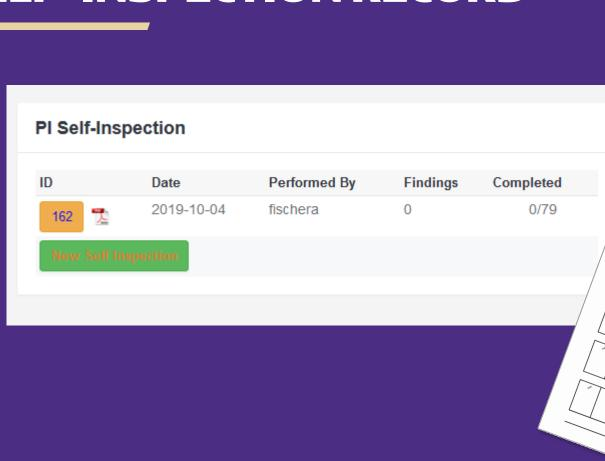
	Answer	Question
ninist	trative Plans/Materials	
	O YES O NO O N/A	Do the lab staff have access to the current version of the UW Laboratory Safety Manual? comments
	O YES O NO O N/A	Has the lab-specific information been added to the Laboratory Safety Manual? comments
	O YES O NO O N/A	Do all lab personnel have access to written SOPs that document safety procedures? comments
	O YES O NO O N/A	Do all lab staff know how and when to report accidents, incidents, or near-misses in OARS? comments
	O YES O NO O N/A	Was a safety self-inspection performed within the last 12 Months? comments
	O YES O NO O N/A	Are assessments of hazards conducted for new work and chemical usage?

ENVIRONMENTAL HEALTH & SAFETY UNIVERSITY of WASHINGTON

73	YES O NO O N/A	Are fire extinguishers available, easily accessible, and free of obstructions? comments			
Exit Access/Corridors					
74	● YES O NO O N/A	Are aisles and exits within the laboratory space free of clutter and obstructions?			
		comments			
75	YES O NO O N/A	Are corridors and exits free of obstruction and hazardous materials/processed in accordance with UW Corridor Policy?			
		comments			
Seismic Safety					
76	O YES ● NO O N/A	Are chemical containers stored safely on shelves with lips or in a closed cabinet to prevent them from falling in an earthquake?			
		Need to move chemical in room 258 to shelves with lips			
Machinery					
77	● YES ○ NO ○ N/A	Are all hazardous pieces of machinery mounted or secured to prevent movement or tipping?			
		comments			
78	O YES ● NO O N/A	Are all points of operation, rotating components, and other moving parts of machinery properly guarded to prevent injury?			
		Vacuum pump in room 307 needs a new guard			
79		Is laboratory equipment with potential hazards routinely inspected and maintained or serviced as recommends			
		comments			
		Save			

ENVIRONMENTAL HEALTH & SAFETY

SELF-INSPECTION RECORD





RESOURCE

Lab Survey Checklist Explanations

https://www.ehs.washington.edu/lab-survey-checklist-explanations

Question and Explanation

Reference Code

(additional information for survey team members and report recipients)

Administrative Plans/Materials

Do the lab staff have access to the current version of the UW Lab Safety Manual?

The UW Lab Safety Manual (LSM) is designed to be the cornerstone of each lab safety program; the material included aids faculty, staff and students in maintaining a safe environment in which to teach, learn and conduct research. The LSM is intended to assist users in the recognition, evaluation and control of chemical and physical hazards associated with laboratory operations. The LSM is your reference for laboratory safe practices and policies affecting laboratory operations.

The LSM is part of the Washington Department of Labor and Industries "Chemical Hygiene Plan" (CHP). It is required for all laboratories that use hazardous chemicals. WAC 296-828-20005 also requires this document to be updated at least annually; to meet this requirement, EH&S reviews the current version each year and releases an updated version of the LSM in the Autumn.

WAC 296-828-20005

The LSM can be either in paper or electronic format; it must be accessible at all times to all personnel who work with hazardous

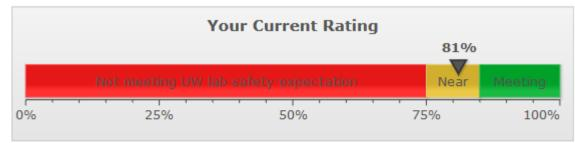
ENVIRONMENTAL HEALTH & SAFETY

WAYS TO CUSTOMIZE THE SELF-INSPECTION PROCESS

ENVIRONMENTAL HEALTH & SAFETY

CUSTOMIZE HOW THEY ARE CONDUCTED

- Frequency
- Individual vs. group
- Static vs. rotating assignment
- How results are communicated to the group
- Collaborate on spaces/resources that are shared



Based upon your recent laboratory survey findings, you are nearing University expectations for safety.



ENVIRONMENTAL HEALTH & SAFETY

CUSTOMIZE WHAT IS INCLUDED

- Unique hazards, pieces of equipment
- Issues related to previous incidents/accidents
- Recurring issues in a particular space







QUESTIONS?

Alex Hagen fischera@uw.edu / labcheck@uw.edu

Lab Safety Specialist Environmental Health & Safety, University of Washington

ENVIRONMENTAL HEALTH & SAFETY